Surname

Centre Number Candidate Number

Other Names



GCE AS/A level

1131/01

ECONOMICS – EC1

A.M. TUESDAY, 13 May 2014

1 hour

For Examiner's use only							
Question	Maximum Mark	Mark Awarded					
1.	5						
2.	3						
3.	4						
4.	3						
5.	10						
6.	4						
7.	8						
8.	8						
9.	5						
Total	50						

DO NOT OPEN THIS BOOKLET UNTIL YOU ARE TOLD TO DO SO.

ADDITIONAL MATERIALS

In addition to this paper, you will need a calculator.

INSTRUCTIONS TO CANDIDATES

Use black ink or black ball-point pen.

Do not use pencil or gel pen.

Do not use correction fluid.

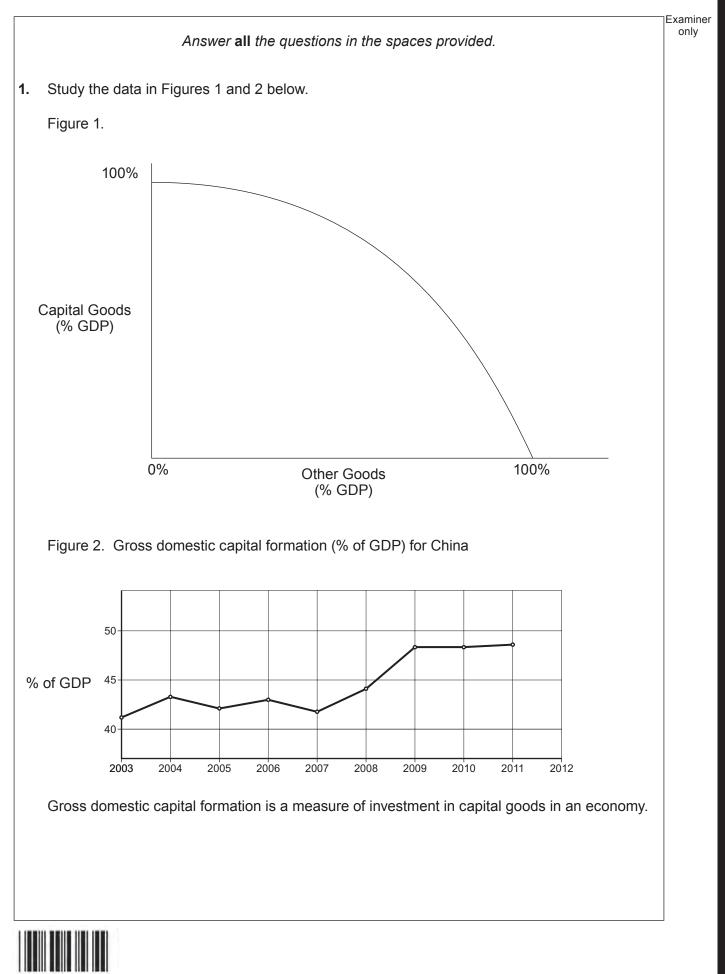
Write your name, centre number and candidate number in the spaces at the top of this page.

Answer **all** the questions in the spaces provided. You may use continuation paper on page 13 if necessary, taking care to number the continuation correctly.

INFORMATION FOR CANDIDATES

Mark allocations are shown in brackets. This paper has a total of 50 marks.

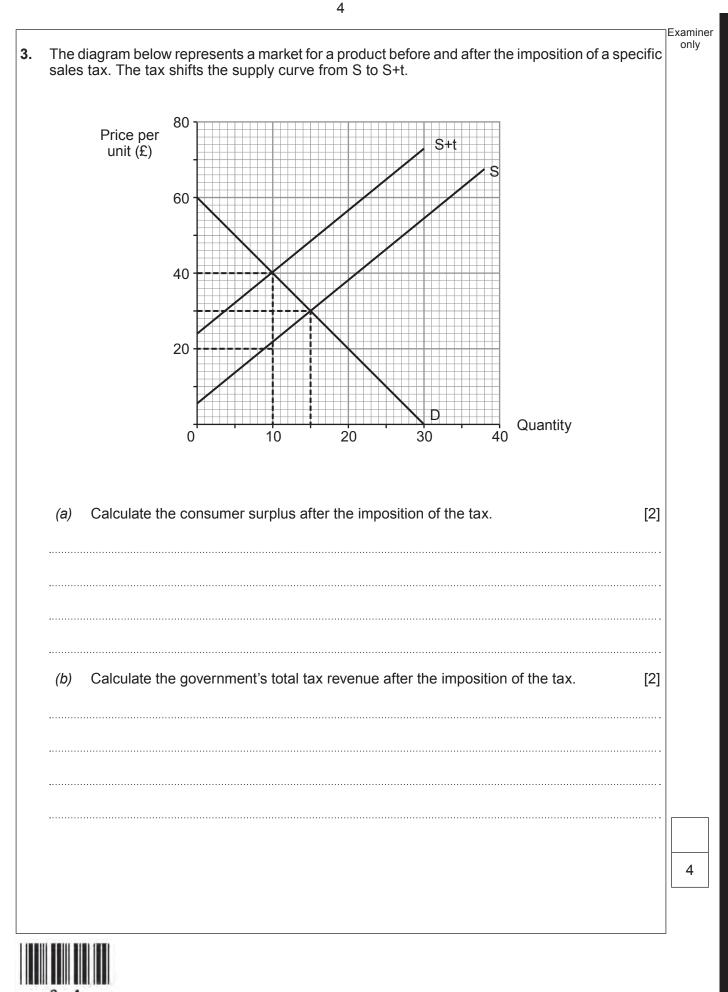




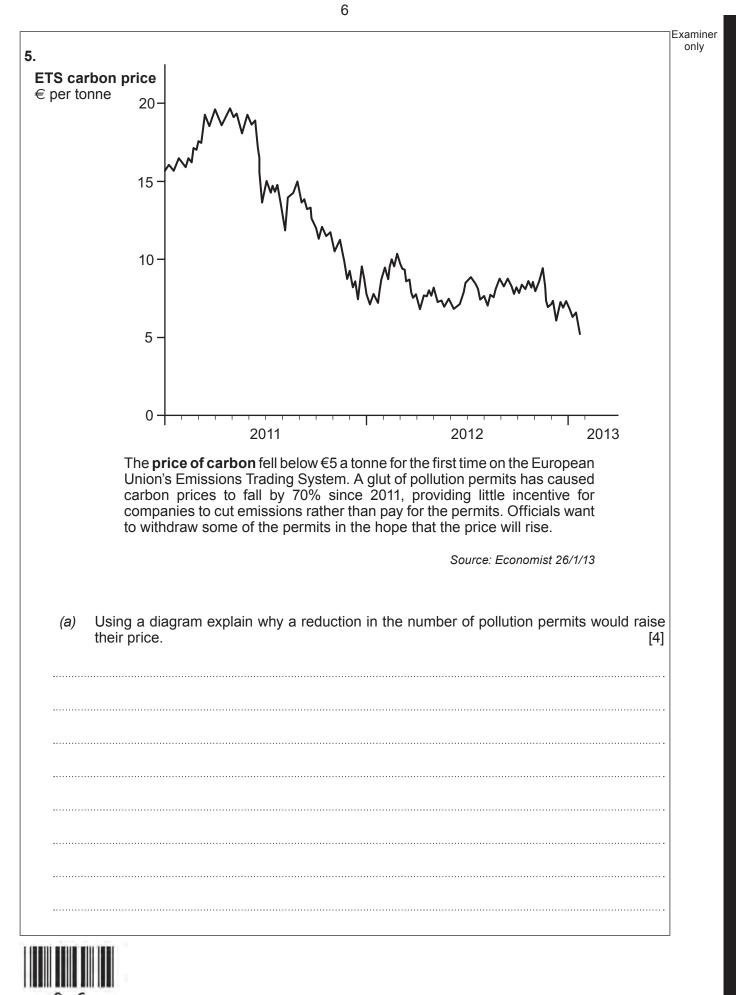
© WJEC CBAC Ltd.

Examiner only Mark on the production possibility curve diagram in figure 1 China's production pattern in (a) 2011. [1] Explain why the data shown in figure 2 might lead to higher economic growth in China. (b) [4] 5 2. In 2010 Toyota's Burnaston car manufacturing factory produced about 130,000 cars with 2600 1131 010003 employees. In 2012, the same factory produced around 110,000 cars with 2750 employees. Define productivity and calculate the apparent change in productivity between 2010 and 2012. [3] 3





4.	WATER COMPANIES' PRICES CONTROLLED BY REGULATOR		Examin only	er
	Ofwat, the water industry regulator, has set limits on how much the price of water bills households can rise over the next few years. Households in the UK have no choice of wa provider as firms such as Welsh Water are monopolies in their own regions.	s to ater		
	How might uncontrolled market power of such monopolies result in market failure?	[3]		
]
			3	
			3	
				1131 01000E
	0 5 © WJEC CBAC Ltd. (1131-01) Turn ov	/er.		

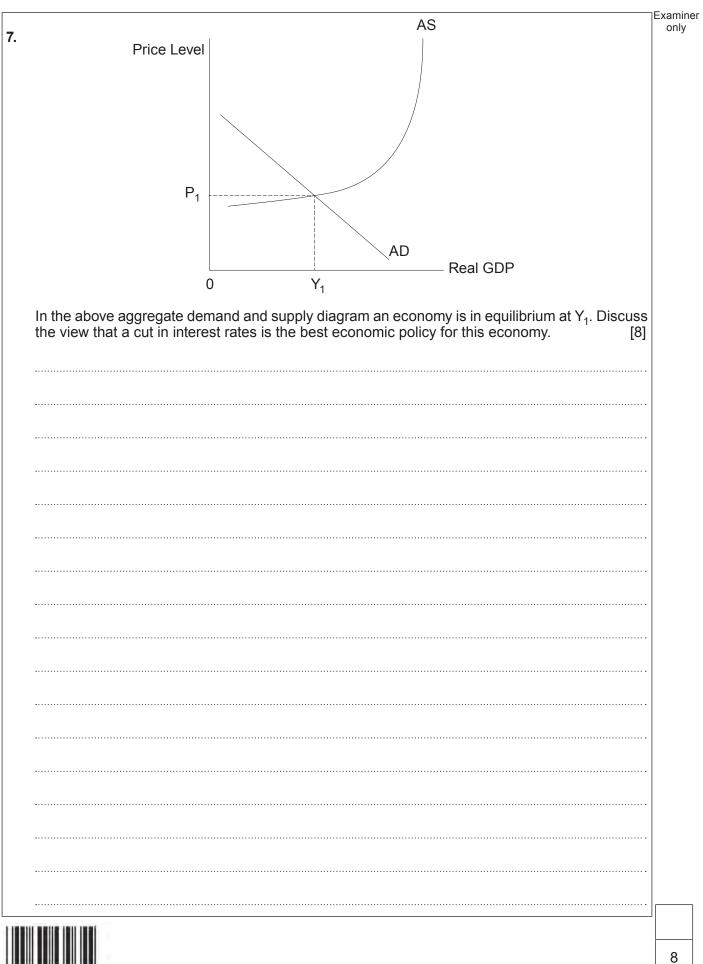


(b)	Discuss emissior	whethe is.	r an	increa	se in	the	price	of	permits	s woul	d be	likely	to	cut	carbon [6]	Exam on
																1




carbon emissions. By increasing the price of tickets for air travellers it was hoped that fewe people would travel by air. However by 2013, with APD at £13, a report found that to avoid	r d
paying the tax many travellers took connecting flights via European airports such as Amsterdam to avoid paying the tax in the UK. This practice has apparently increased emissions from extra journeys. The same report found that by abolishing the tax altogether 60,000 jobs would be created, GDP would rise by 0.46% and the government's tax revenue would actually rise!	1 a
Using the data explain the meaning of the term government failure. [4]	
	.

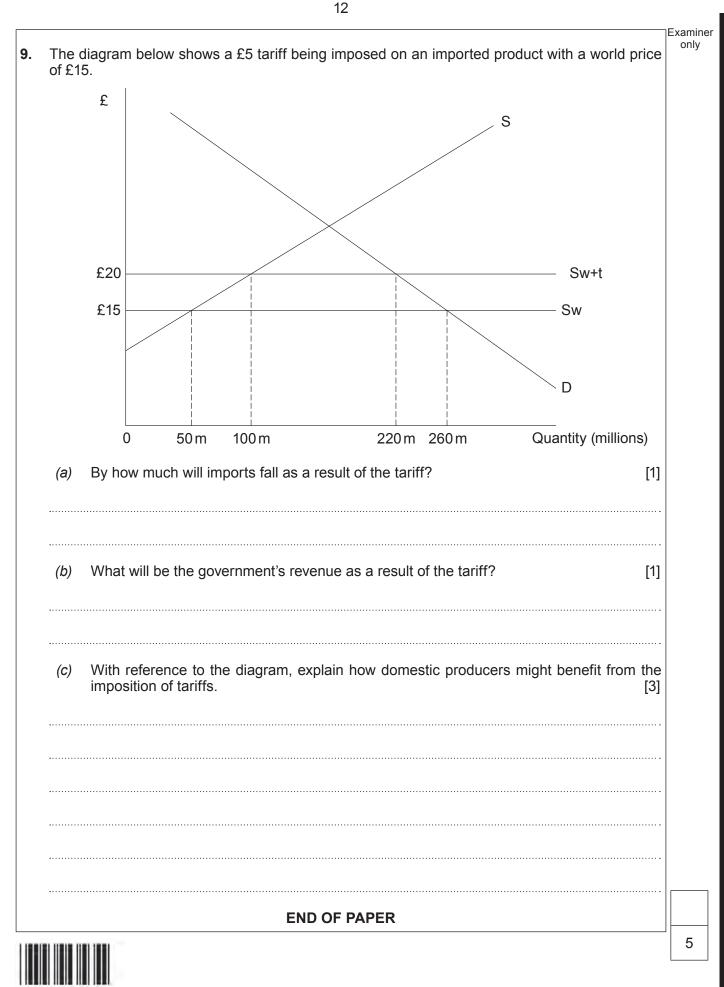




	JOBCENTRE REPORTS 2,000 JOBS ON OFFER IN HULL, BUT NO TAKERS
	Jobseekers and employers are being urged to be less choosy as new figures show more than 2,000 vacancies are going unfilled in Hull.
r	The city has some of the highest rates of unemployment in the country, with 8.3 per cent of the population claiming jobseeker's allowance, more than double the national average of 3.8 per cent.
	Source: Hull Mail, 13th November 2012
ι	JK's top 10 most difficult jobs to fill in 2011
	 Engineers Chefs/cooks Management/executive Sales representatives Drivers Technicians Skilled trades Teachers Accounting and finance staff IT staff
	Source: Daily Telegraph, 19th May 2011
	How effective might supply side policies be in solving the economic problems identified in the data?
	How effective might supply side policies be in solving the economic problems identified in the
	How effective might supply side policies be in solving the economic problems identified in the
с 	How effective might supply side policies be in solving the economic problems identified in the
с 	How effective might supply side policies be in solving the economic problems identified in the data? [8]
	How effective might supply side policies be in solving the economic problems identified in the data? [8]
	How effective might supply side policies be in solving the economic problems identified in the data? [8]
	How effective might supply side policies be in solving the economic problems identified in the data? [8]
	How effective might supply side policies be in solving the economic problems identified in the data? [8]
	How effective might supply side policies be in solving the economic problems identified in the data? [8]
 	How effective might supply side policies be in solving the economic problems identified in the data? [8]



			Examiner
			only
			 ••••••
			8
1 1	© WJEC CBAC Ltd.	(1131-01)	Turn over.



Question number	Additional page, if required. Write the question number(s) in the left-hand margin.	Examine only
		-



© WJEC CBAC Ltd.

BLANK PAGE

14

PLEASE DO NOT WRITE ON THIS PAGE



BLANK PAGE

15

PLEASE DO NOT WRITE ON THIS PAGE



BLANK PAGE

16

PLEASE DO NOT WRITE ON THIS PAGE

